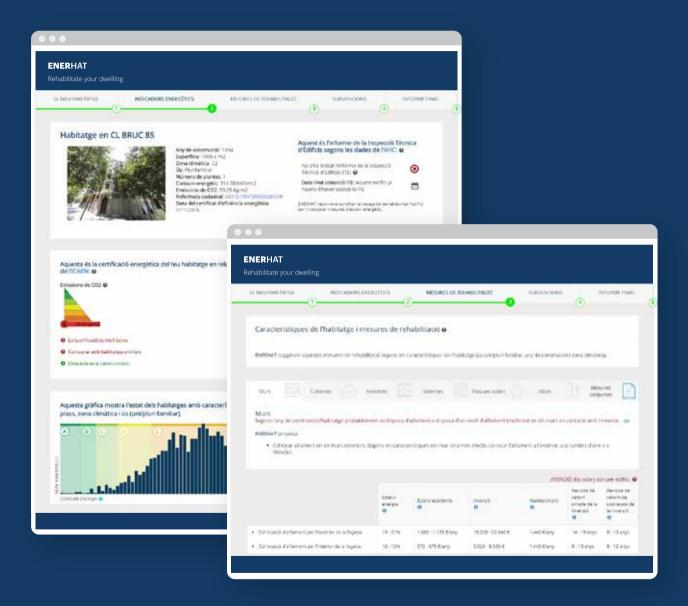
ENERHAT



ENERHAT

- eNERHAT (Energy Housing Assessment Tool) is an application that enables tenants, owners and real estate agents to obtain information on energy labels and the state of conservation of residential buildings, to compare the energy efficiency of the dwellings with similar buildings, to assess the investment needed to carry out improvements and finally to apply for subsidies to undertake the reform
- The application integrates the data obtained from the Energy Performance Certificates provided by the Catalan Institute of Energy (ICAEN), the building technical inspections facilitated by the Catalan Agency for Housing (AHC), the cadastre and the census sections, together with geographic information
- The rehabilitation measures are based on the ICAEN simulation tool and the "Long-term strategy for energy rehabilitation in the building sector in Spain" (ERESEE 2014)



Are you a homeowner? Do you want to know how you can improve the energy efficiency of the building? How much would it cost and how much would you save? Where would you get public subsidies to undertake the reform?

Enerhat says:

Do you want to buy or sell an apartment? Do you need to know the state of conservation of the building? Do you want to know the apartment's energy class and compare it with similar buildings?

Enerhat says:

ENERHAT provides you with the answers to these questions





Are you a homeowner? Do you want to know how you can improve the energy efficiency of the building? How much would it cost and how much would you save? Where would you get public subsidies to undertake the reform?

Enerhat says:

Do you want to buy or sell an apartment?
Do you need to know the state of conservation of the building? Do you want to know the apartment's energy class and compare it with similar buildings?

Enerhat says:

ENERHAT provides you with the answers to these questions

User says:

I would like to buy an apartment and I would like to know the state of the building before making the investment. What do I need to know?





First, I recommend you find out if the building has passed the building technical inspection and if it the apartment has an Energy Performance Certificate

Enerhat says:

Once we know the building's condition, we can see if it is necessary to undertake a rehabilitation to improve its energy efficiency

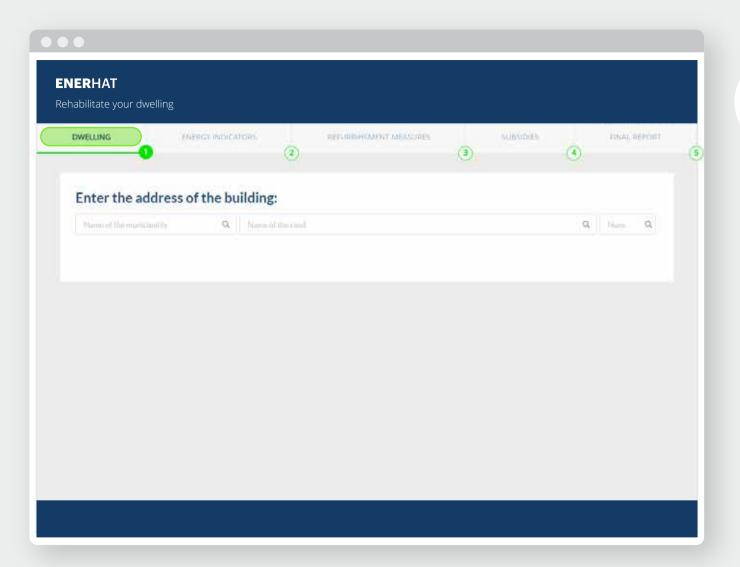
Enerhat says:

ENERHAT helps you find it out, step by step

User says:

I would like to buy an apartment and I would like to know the state of the building before making the investment. What do I need to know?

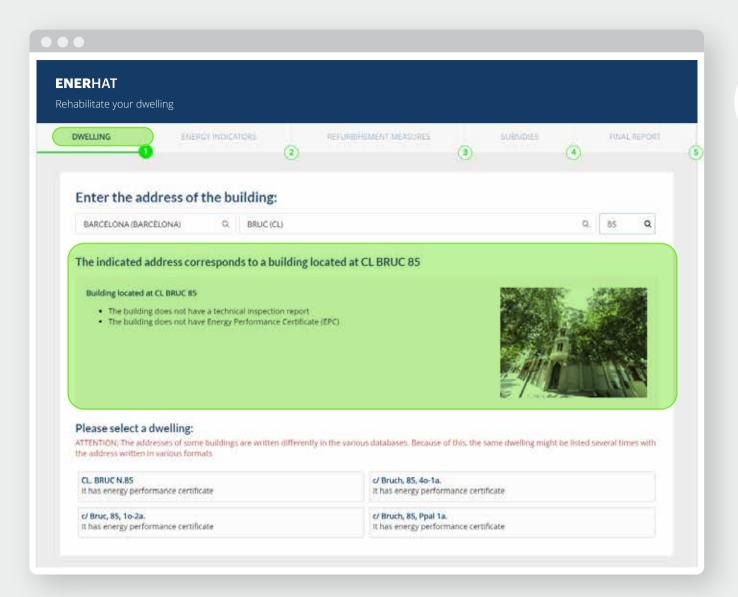






You have to follow these steps. First, you must enter the address of the building: town, street and number





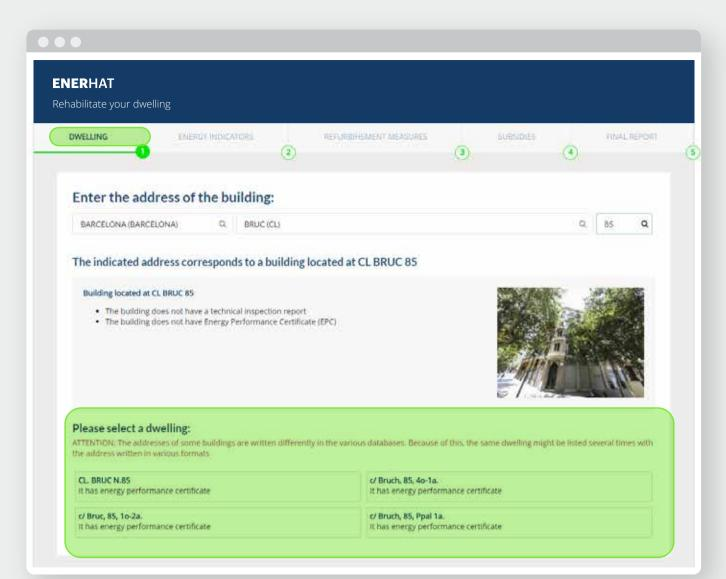


You have to follow these steps. First, you must enter the address of the building: town, street and number

Enerhat says:

In the upper part, we can see if the building has an Energy Performance Certificate and if the technical inspection has been carried out







You have to follow these steps. First, you must enter the address of the building: town, street and number

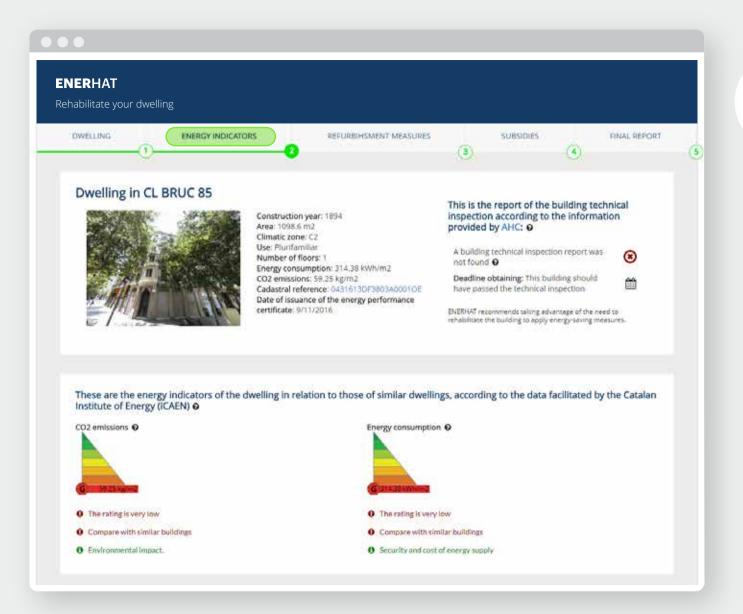
Enerhat says:

In the upper part, we can see if the building has an Energy Performance Certificate and if the technical inspection has been carried out

Enerhat says:

In the lower part, the apartments contained in the selected building are listed. Here you can see if the apartments have an Energy Performance Certificate or not

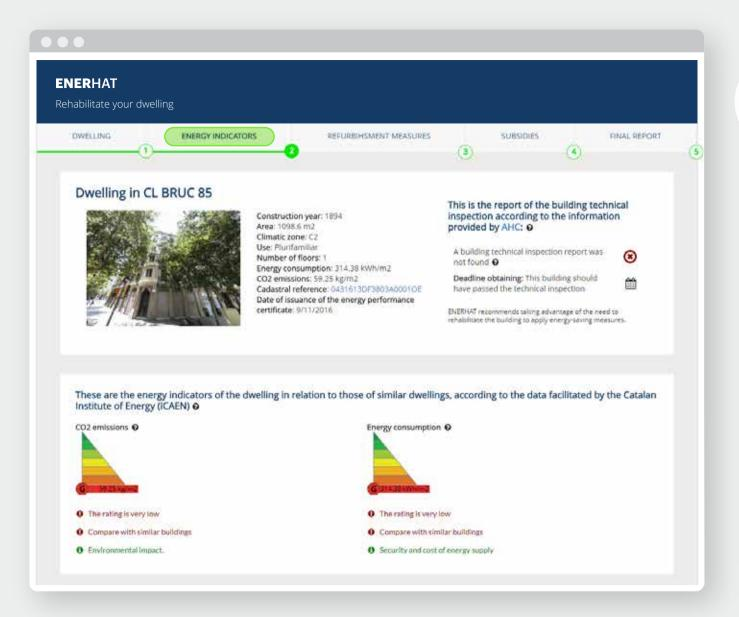






In the second step, detailed information of the selected apartment is shown





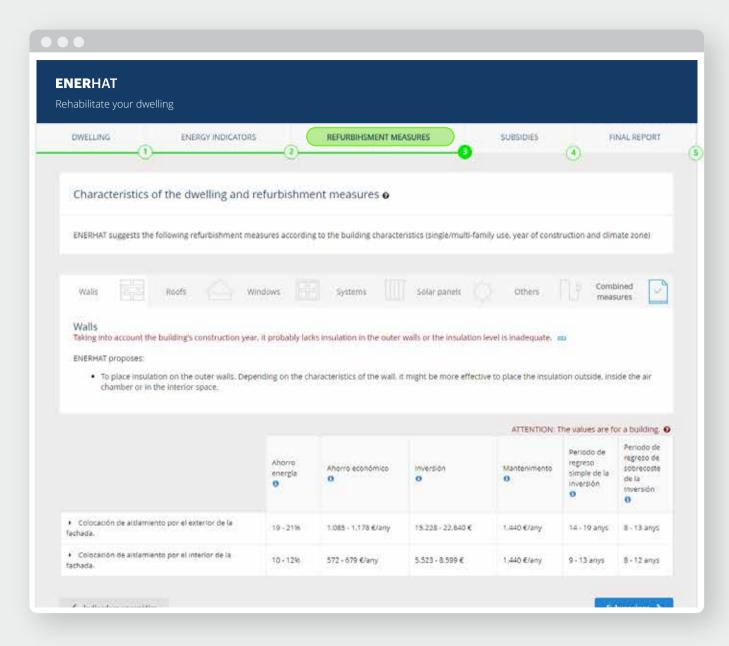


In the second step, detailed information of the selected apartment is shown

Enerhat says:

ENERHAT provides a summary with data from the building technical inspection report and from the Energy Performance Certificate. With this information, a preliminary assessment of the state of the apartment can be made

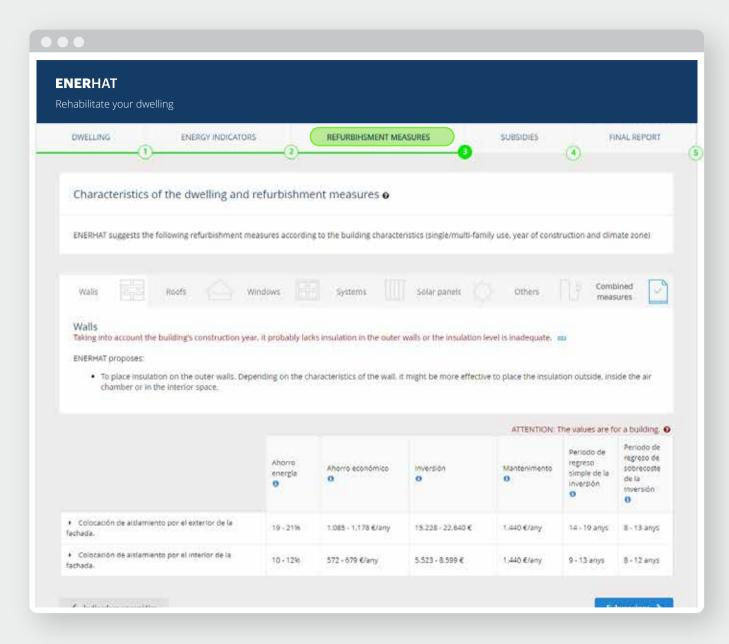






In the third step, information on the current state of the building and the proposed rehabilitation measures for each constructive element (walls, roofs, windows, etc.) are provided





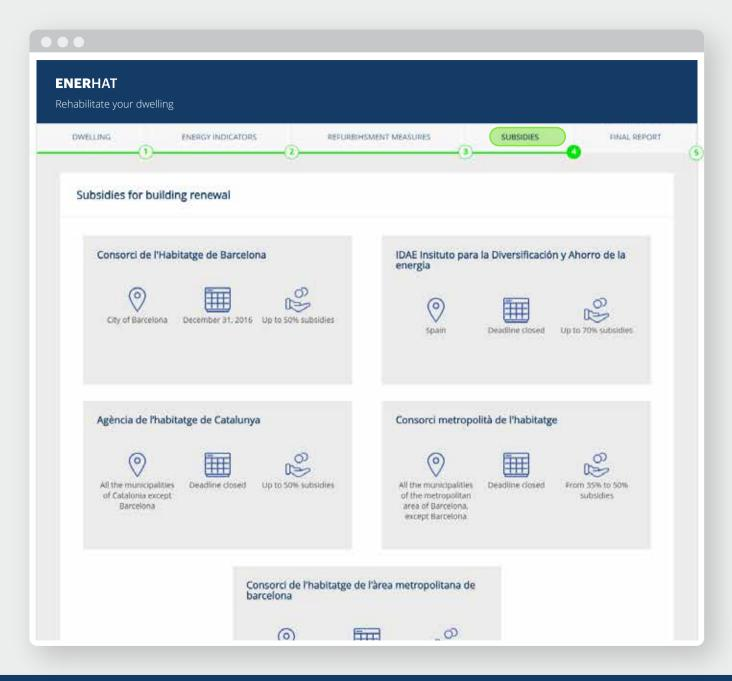


In the third step, information on the current state of the building and the proposed rehabilitation measures for each constructive element (walls, roofs, windows, etc.) are provided

Enerhat says:

Following a diagnosis of the state of the building, ENERHAT proposes a series of rehabilitation measures to reduce energy consumption

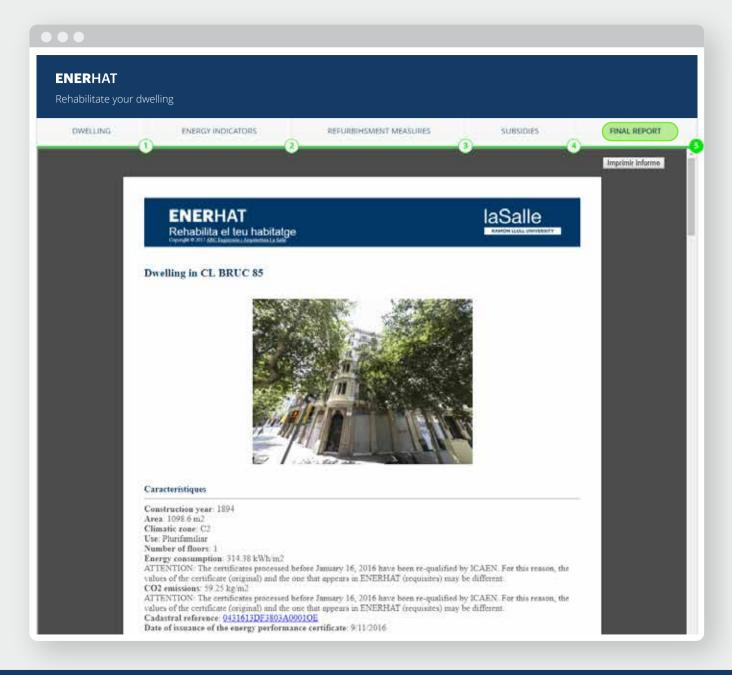






Then, in the fourth step, ENERHAT offers information on subsidies from public bodies to carry out the rehabilitation work







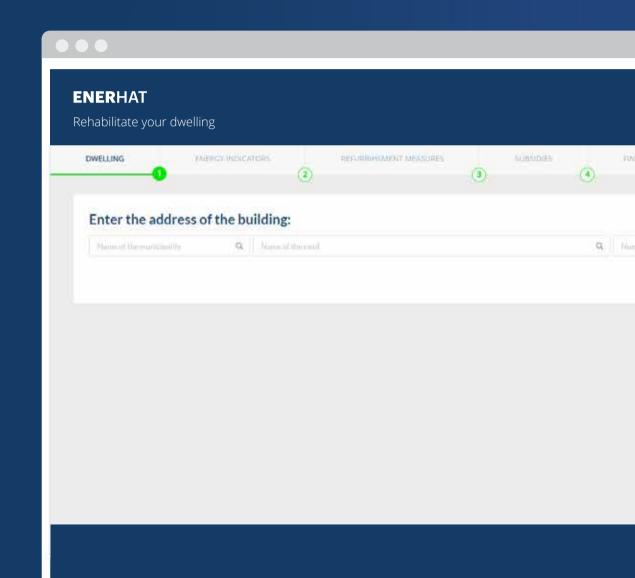
Enerhat dice:

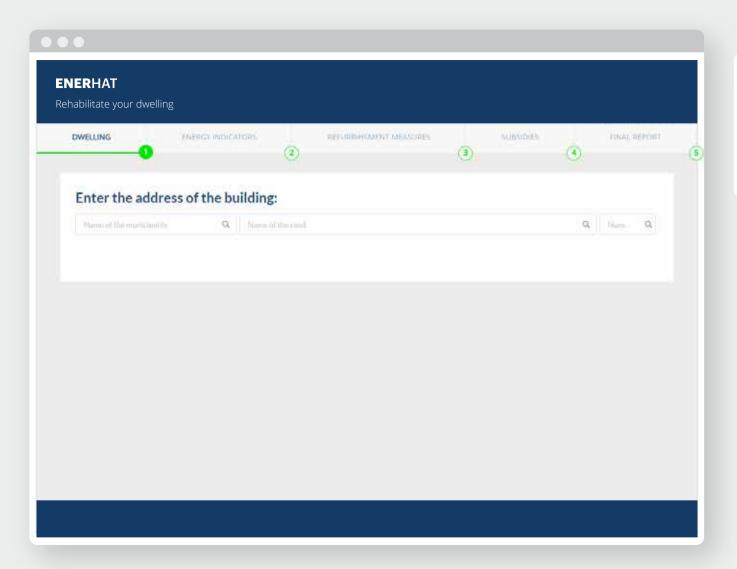
At the end of the process, you can save all the information facilitated in each step



ENERHAT

Step 1: State of the building

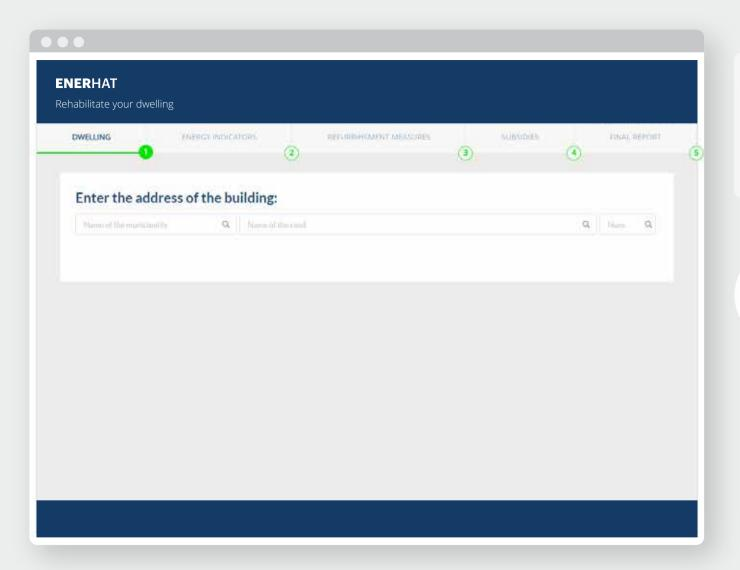




I have found an apartment I am interested in. It is in Bruc Street, in Barcelona







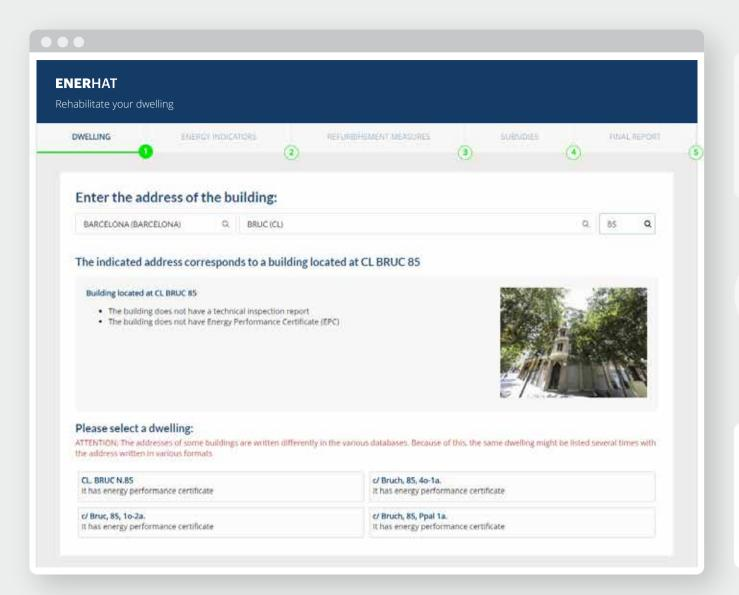
I have found an apartment I am interested in. It is in Bruc Street, in Barcelona





Enerhat says:

Please introduce the address and let us see what information we find



I have found an apartment I am interested in. It is in Bruc Street, in Barcelona





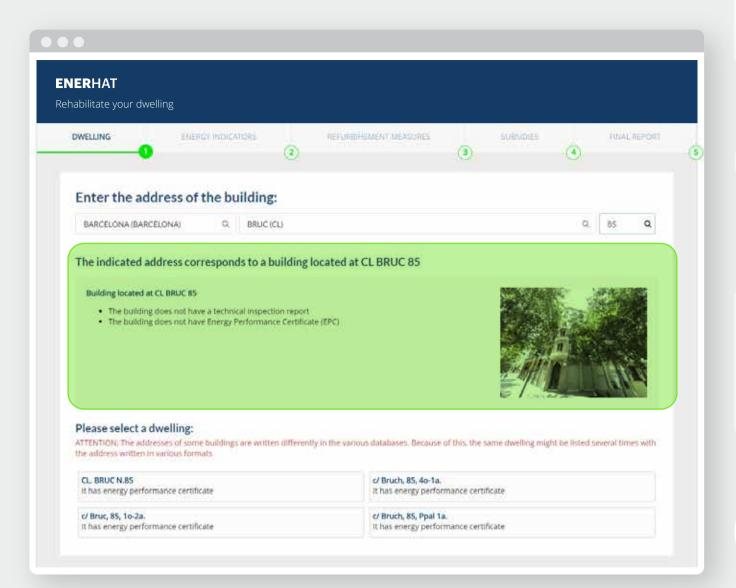
Enerhat says:

Please introduce the address and let us see what information we find

User says:

Yes, this is the building





in. It is in Bruc Street, in Barcelona



Enerhat says:

Please introduce the address and let us see what information we find

User says:

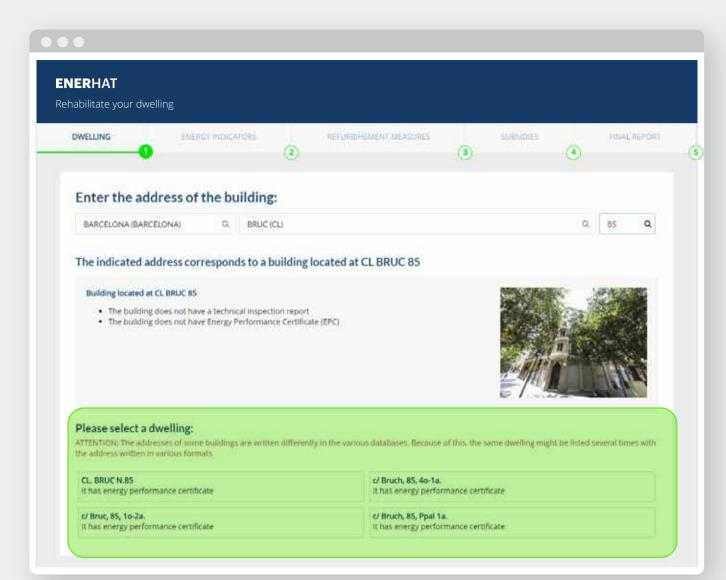
Yes, this is the building





Enerhat says:

Here you can see if the building has an Energy Performance Certificate and if it has passed the building technical inspection





see what information we find

User says:

Yes, this is the building





Enerhat says:

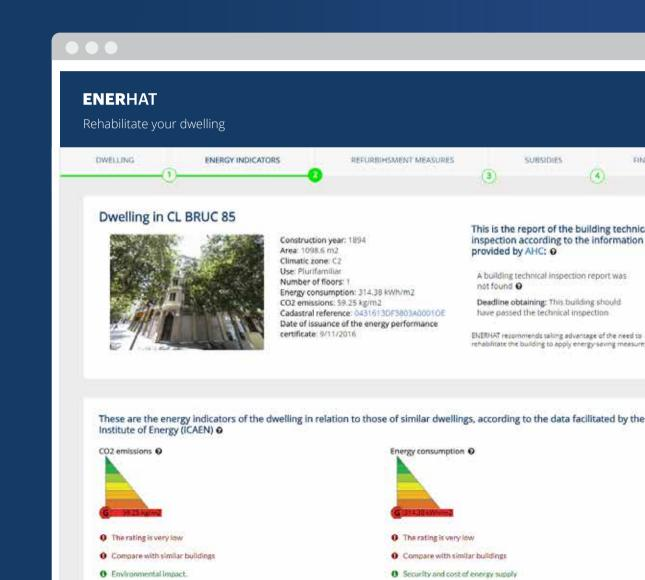
Here you can see if the building has an Energy Performance Certificate and if it has passed the building technical inspection

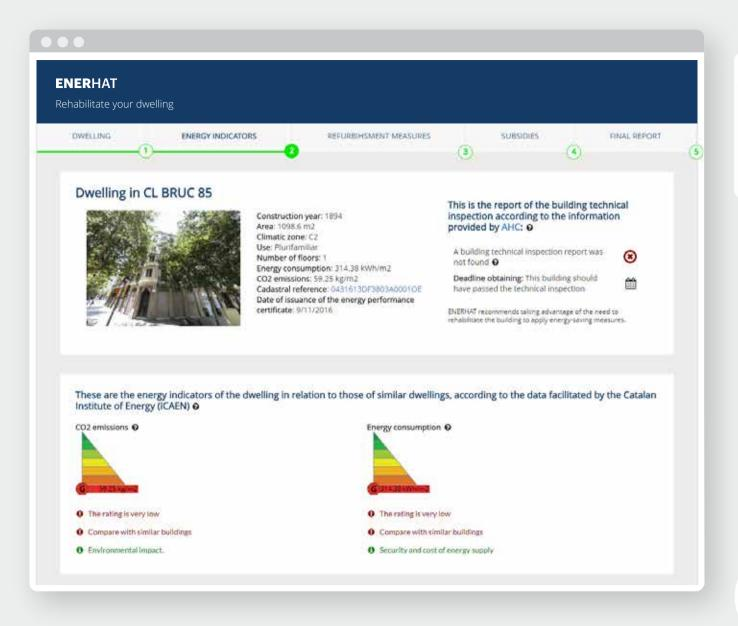
Enerhat says:

Now you have to select the apartment you are interested in to find out what condition it is in

ENERHAT

Step 2: Apartment conditions

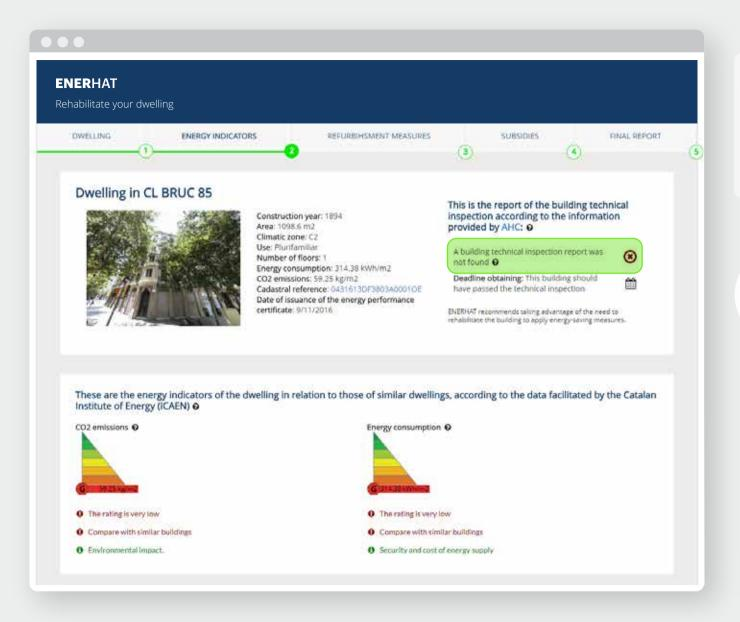




What condition is the building in?







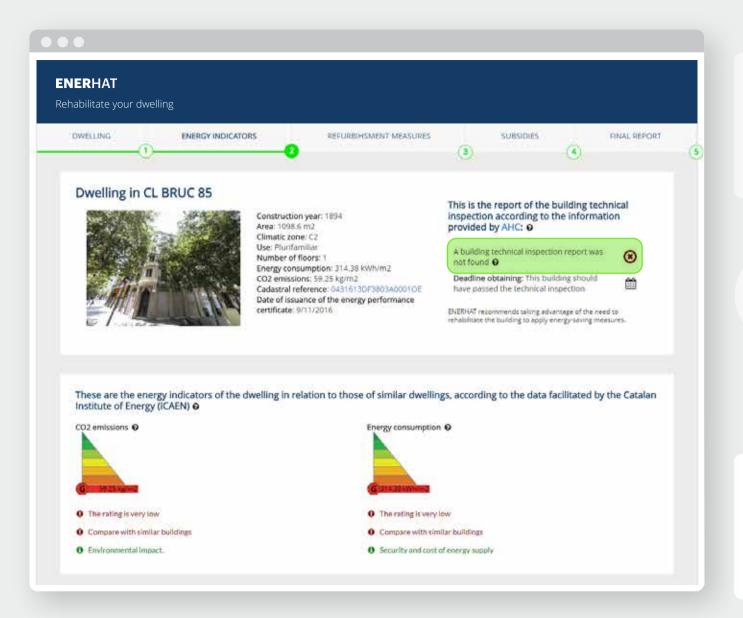
What condition is the building in?





Enerhat says:

The building does not have the building inspection technical report; you should contact the Catalan Agency for Housing



What condition is the building in?





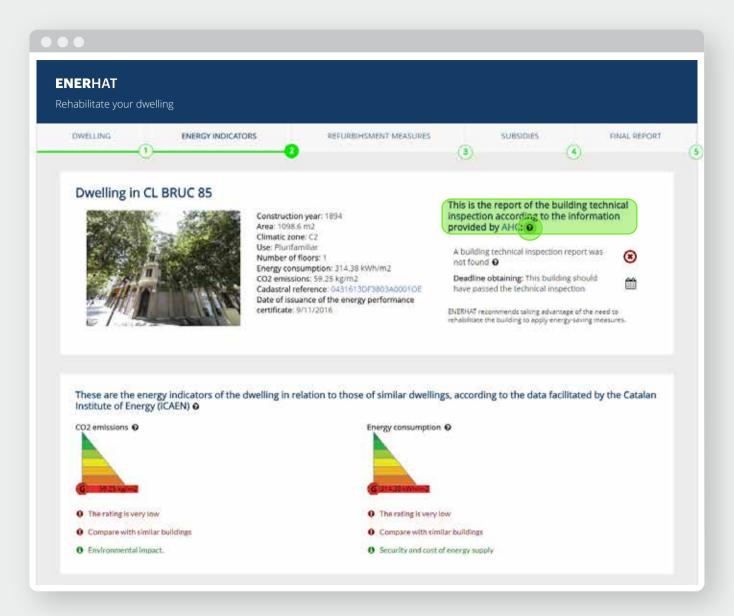
Enerhat says:

The building does not have the building inspection technical report; you should contact the Catalan Agency for Housing

User says:

What exactly is this report?







The building does not have the building inspection technical report; you should contact the Catalan Agency for Housing

User says:

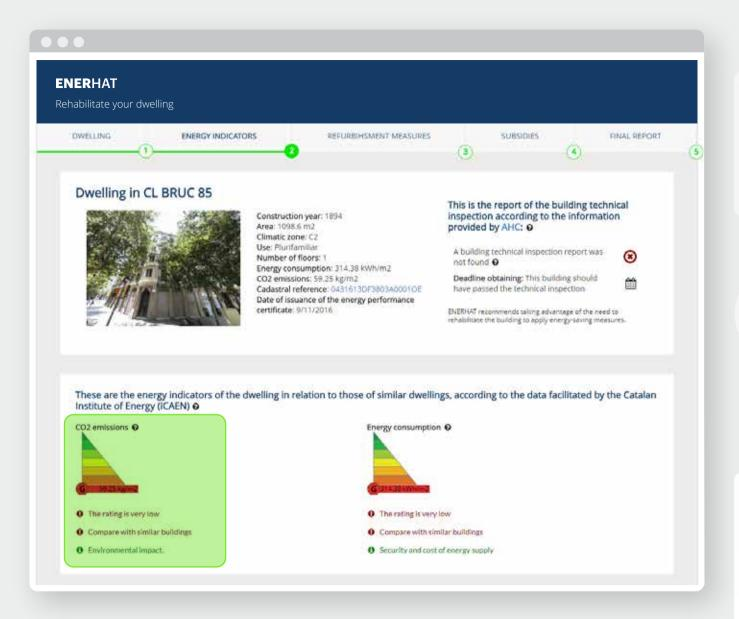
What exactly is this report?





Enerhat says:

A brief explanation can be found by placing the cursor over the question mark



What exactly is this report?





Enerhat says:

A brief explanation can be found by placing the cursor over the question mark

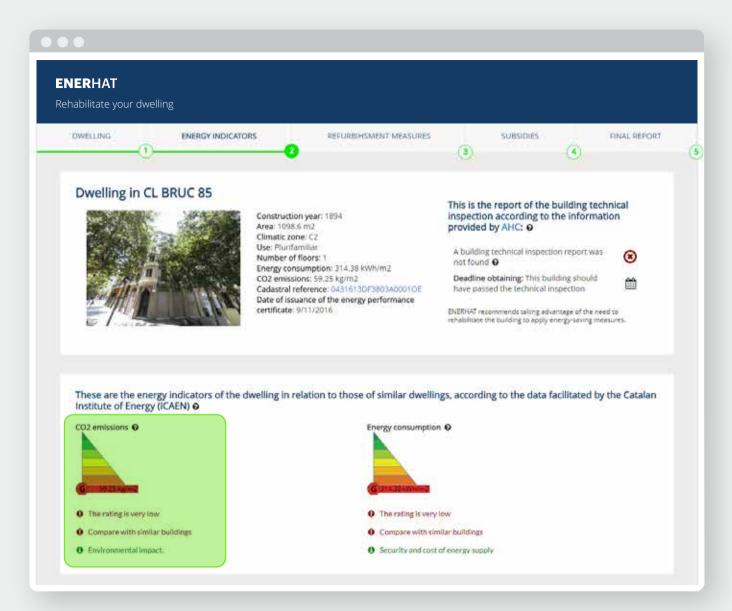
User says:

Perfect. What does this graph represent?

Does it have to do with energy

certification?







A brief explanation can be found by placing the cursor over the question mark

User says:

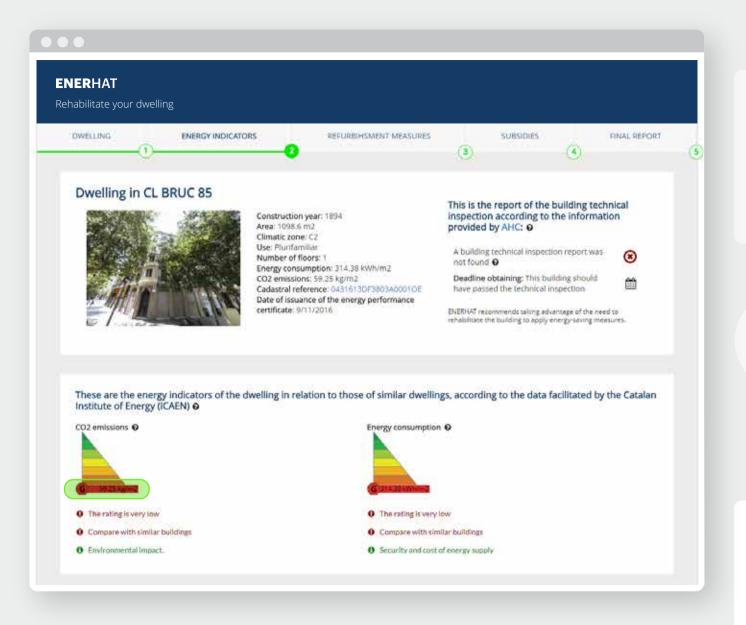




1

Enerhat says:

Indeed, it indicates the carbon emissions that the apartment generates



Perfect. What does this graph represent? Does it have to do with energy certification?





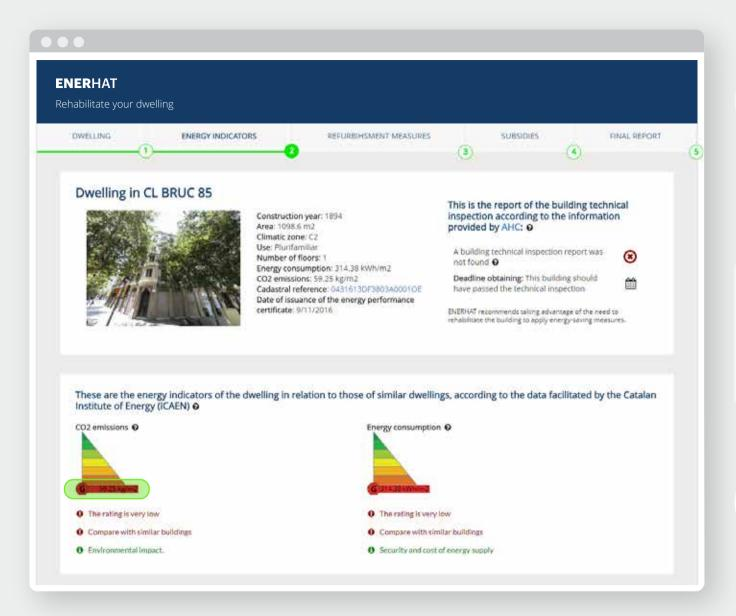
Enerhat says:

Indeed, it indicates the carbon emissions that the apartment generates

User says:

What does the letter "G" mean?







Indeed, it indicates the carbon emissions that the apartment generates

User says:

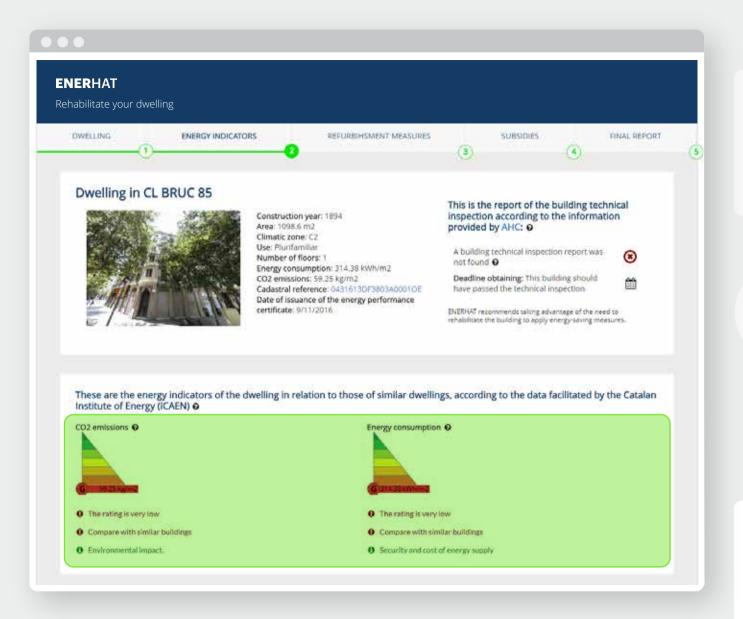
What does the letter "G" mean?





Enerhat says:

The certifications can have an A, B, C, D, E F and G label. The G label corresponds to the highest level of emissions



What does the letter "G" mean?





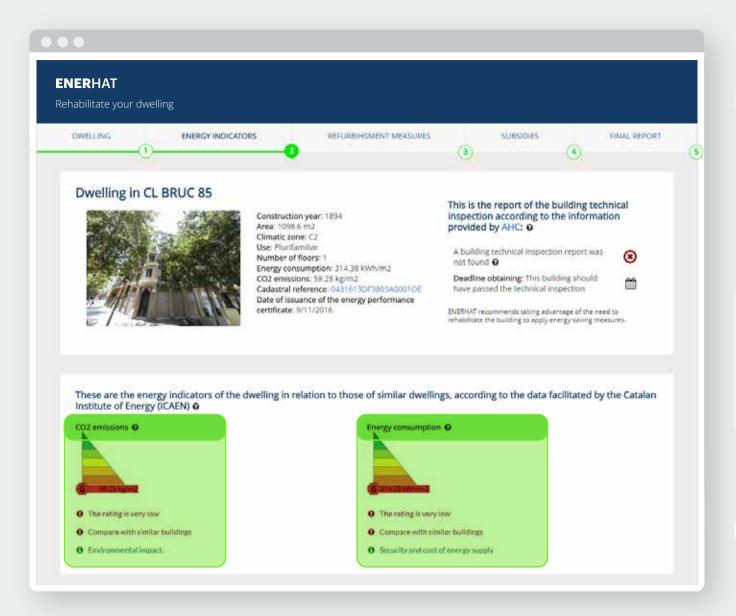
Enerhat says:

The certifications can have an A, B, C, D, E F and G label. The G label corresponds to the highest level of emissions

User says:

And why are these two graphs alike?







The certifications can have an A, B, C, D, E F and G label. The G label corresponds to the highest level of emissions

User says:

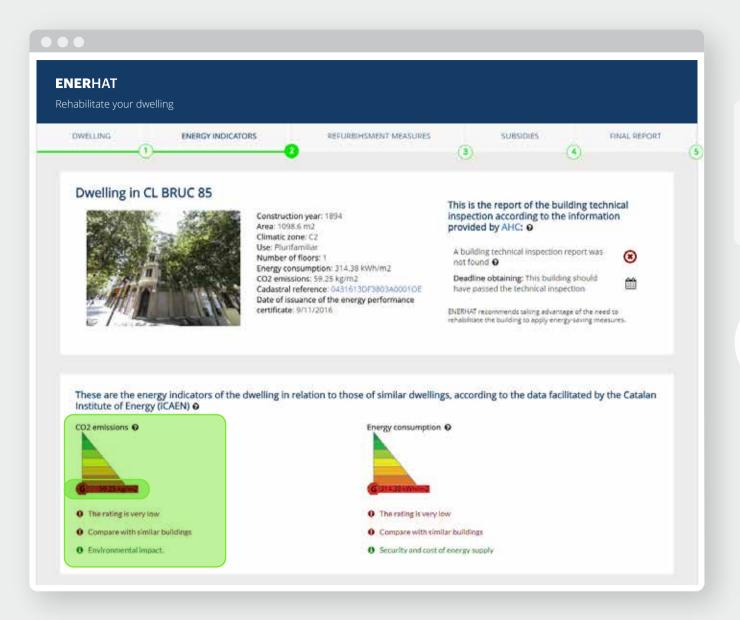
And why are these two graphs alike?





Enerhat says:

The graph on the left corresponds to carbon emissions, and the graph on the right to energy consumption



And why are these two graphs alike?



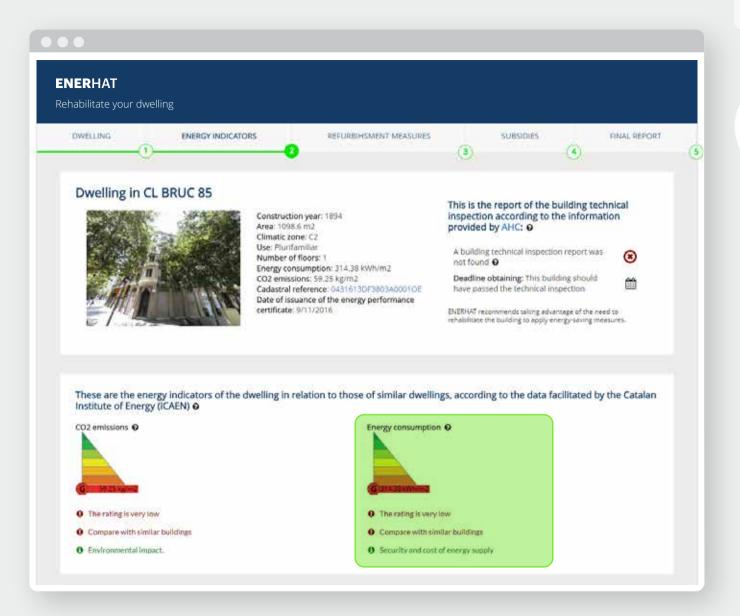


Enerhat says:

The graph on the left corresponds to carbon emissions, and the graph on the right to energy consumption

Enerhat says:

Carbon emissions reflect the environmental impact of the building in operation. The G label indicates that its impact is very high





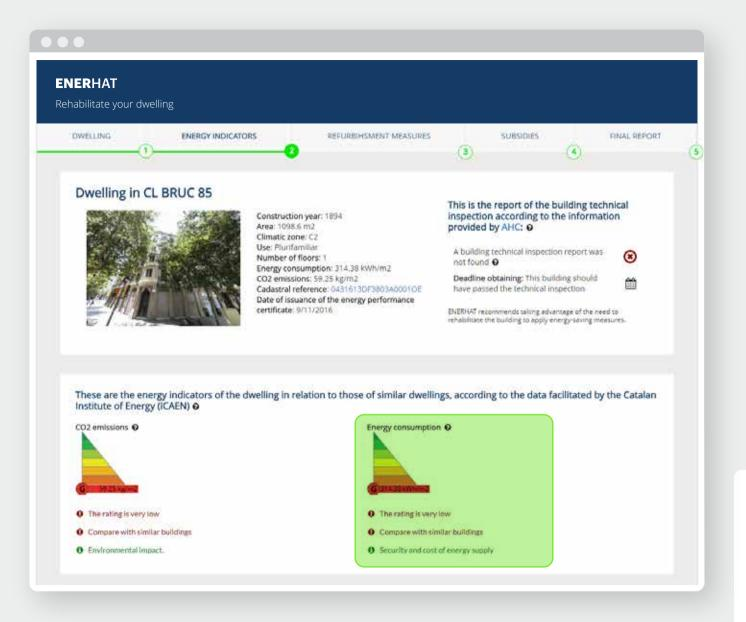
The graph on the left corresponds to carbon emissions, and the graph on the right to energy consumption

Enerhat says:

Carbon emissions reflect the environmental impact of the building in operation. The G label indicates that its impact is very high

Enerhat says:

In the classification according to the energy consumption, heating, cooling and hot water are taken into account. The G indicates that the energy consumption is very high



Carbon emissions reflect the environmental impact of the building in operation. The G label indicates that its impact is very high

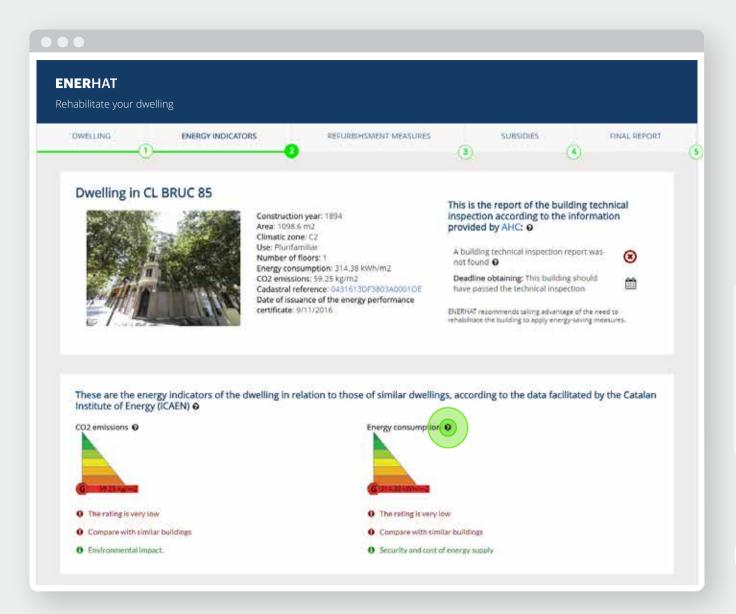
Enerhat says:

In the classification according to the energy consumption, heating, cooling and hot water are taken into account. The G indicates that the energy consumption is very high

User says:

So what does this classification have to do with energy bills?





In the classification according to the energy consumption, heating, cooling and hot water are taken into account. The G indicates that the energy consumption is very high

User says:

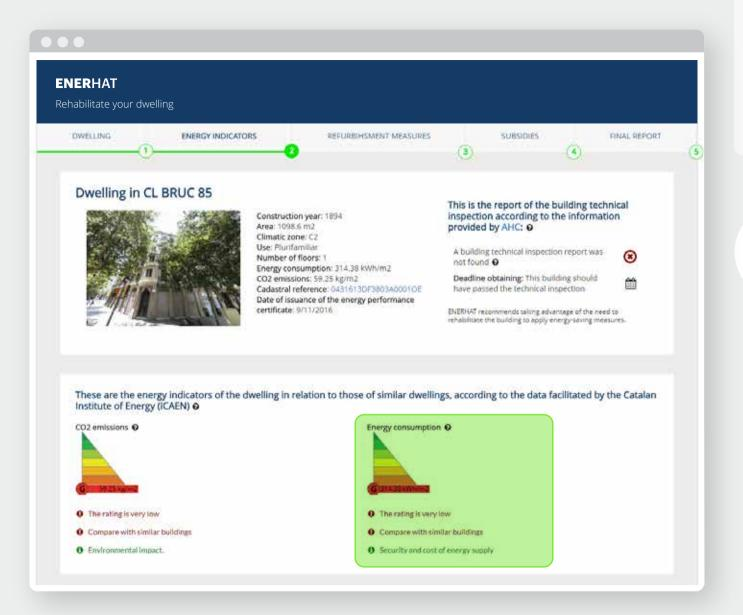
So what does this classification have to do with energy bills?





Enerhat says:

Here you have a brief explanation



So what does this classification have to do with energy bills?



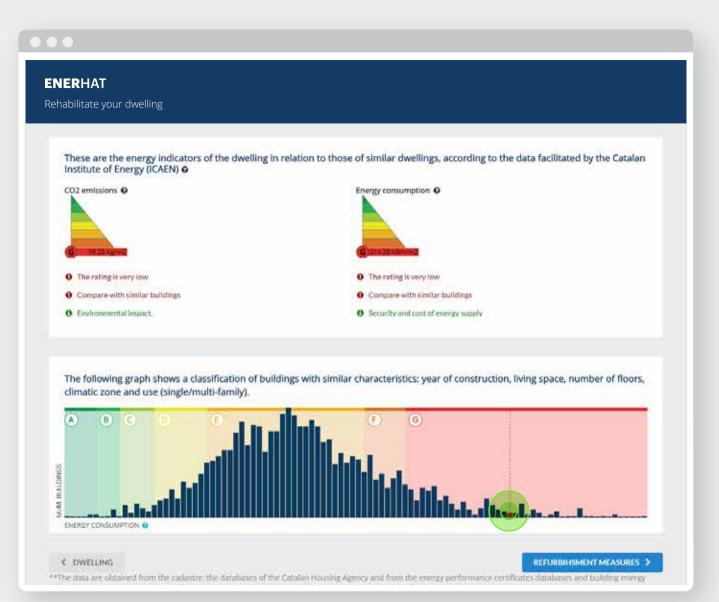


Enerhat says:

Here you have a brief explanation

Enerhat says:

Keep in mind that the consumptions that appear in the Energy Performance Certificate have been calculated for a standard usage. For example, keeping a house at 24°C in wintertime would require more energy than the one determined by the energy certification, which considers a standard temperature of 21°C





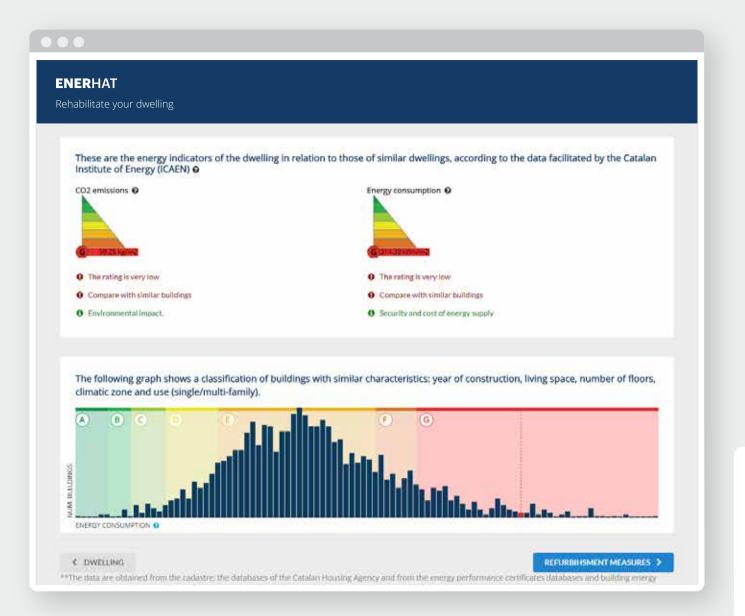
Here you have a brief explanation

Enerhat says:

Keep in mind that the consumptions that appear in the Energy Performance Certificate have been calculated for a standard usage. For example, keeping a house at 24°C in wintertime would require more energy than the one determined by the energy certification, which considers a standard temperature of 21°C

Enerhat says:

This graph enables us to compare the performance of the apartment with the performance of buildings with similar characteristics. Most of them have a higher rating than this apartment, that is to say, they consume less energy



usage. For example, keeping a house at 24°C in wintertime would require more energy than the one determined by the energy certification, which considers a standard temperature of 21°C

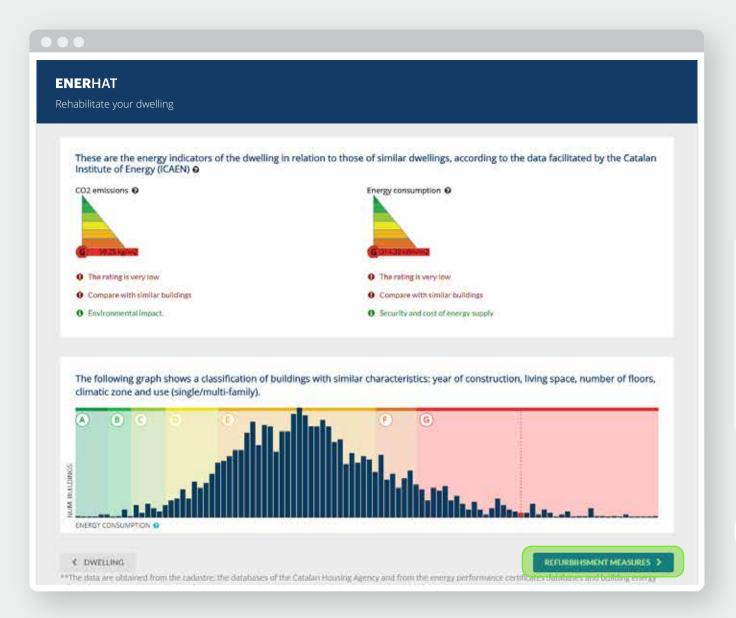
Enerhat says:

This graph enables us to compare the performance of the apartment with the performance of buildings with similar characteristics. Most of them have a higher rating than this apartment, that is to say, they consume less energy

User says:

Therefore, this building would need to be renovated to improve its energy efficiency and reduce energy consumption





This graph enables us to compare the performance of the apartment with the performance of buildings with similar characteristics. Most of them have a higher rating than this apartment, that is to say, they consume less energy

User says:

Therefore, this building would need to be renovated to improve its energy efficiency and reduce energy consumption



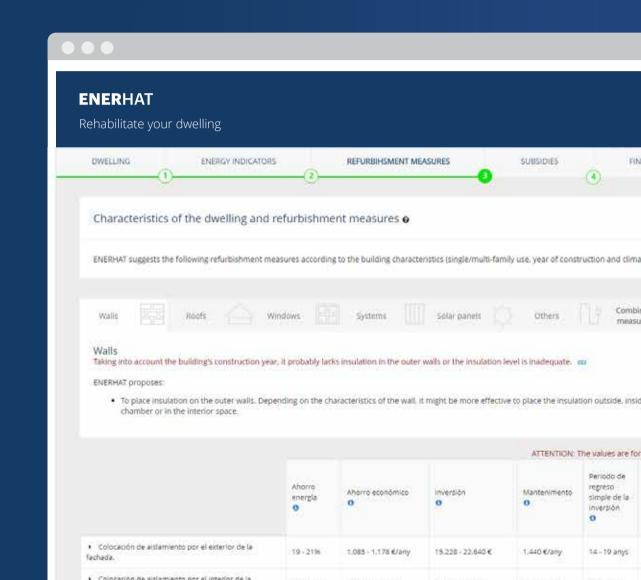


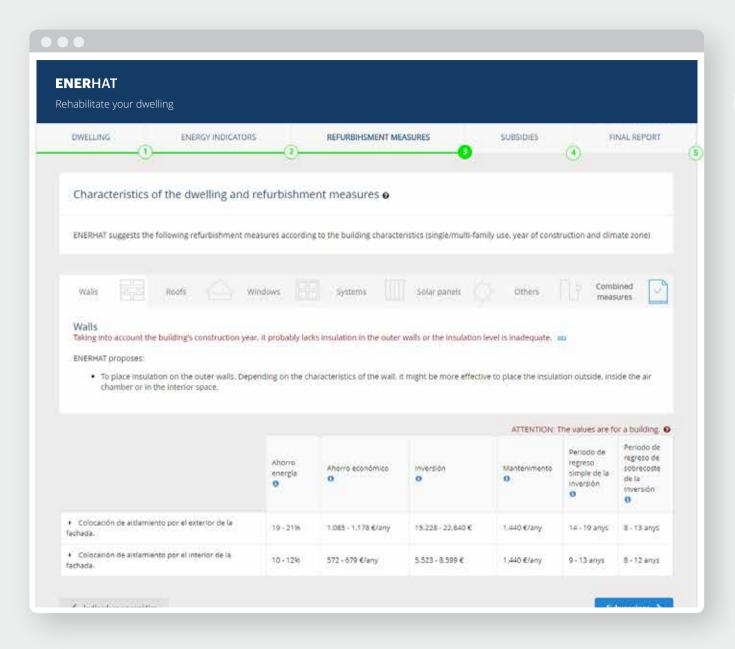
Enerhat says:

Indeed. Let us see the rehabilitation measures proposed by ENERHAT

ENERHAT

Step 3: Rehabilitation measures to be applied

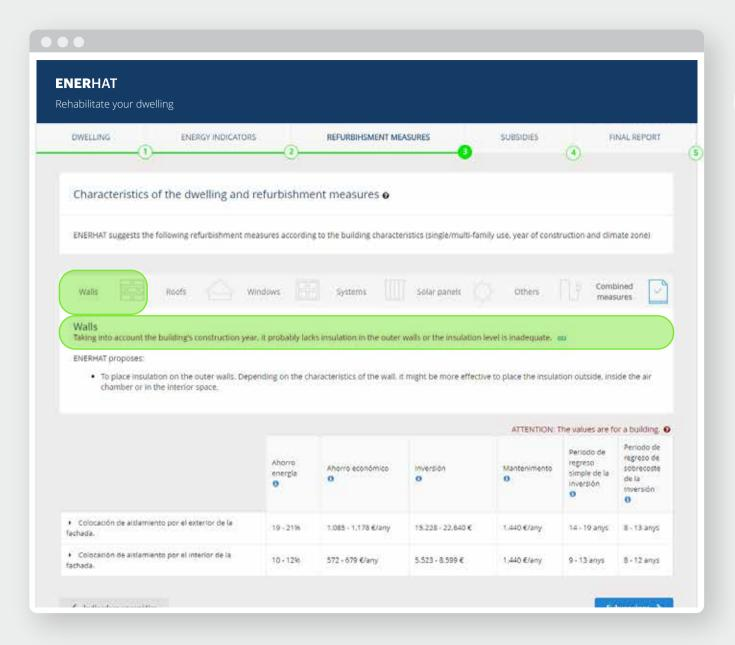






Here are the rehabilitation measures for this building





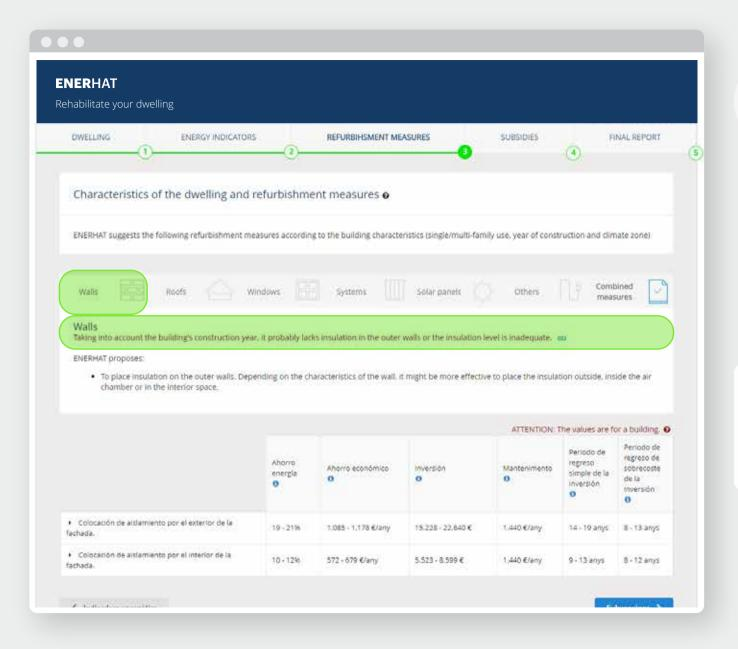


Here are the rehabilitation measures for this building

Enerhat says:

One of them is to improve the insulation of the walls







Here are the rehabilitation measures for this building

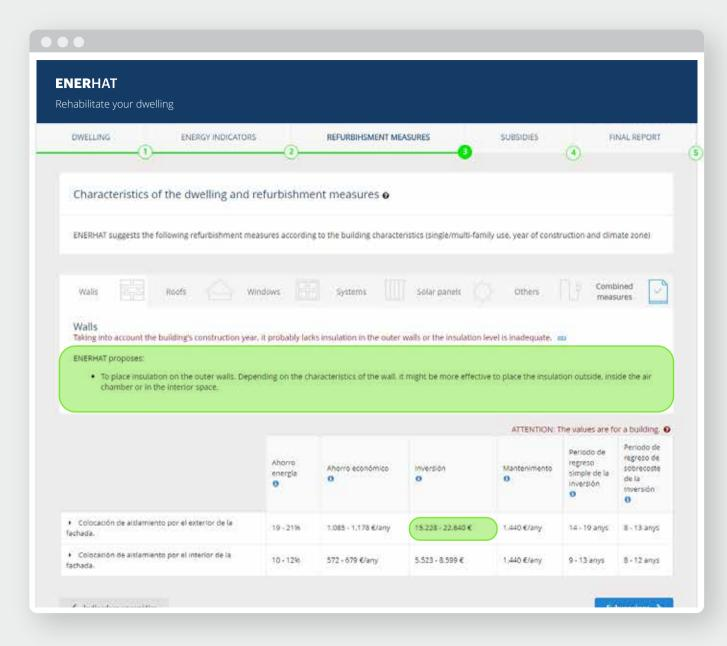
Enerhat says:

One of them is to improve the insulation of the walls

User says:

OK, what can be done?







Here are the rehabilitation measures for this building

Enerhat says:

One of them is to improve the insulation of the walls

User says:

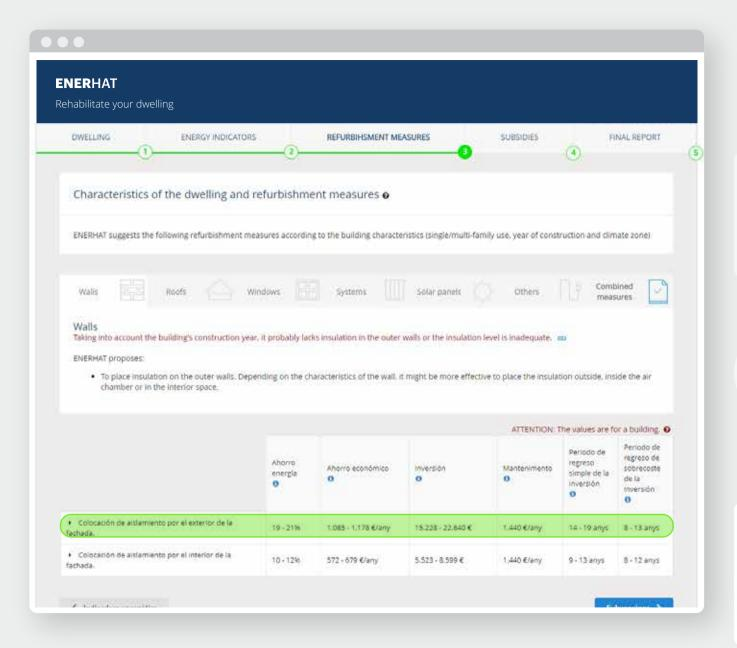
OK, what can be done?





Enerhat says:

If the wall is insulated on the outside, more energy is saved, but the cost is higher



One of them is to improve the insulation of the walls

User says:

OK, what can be done?





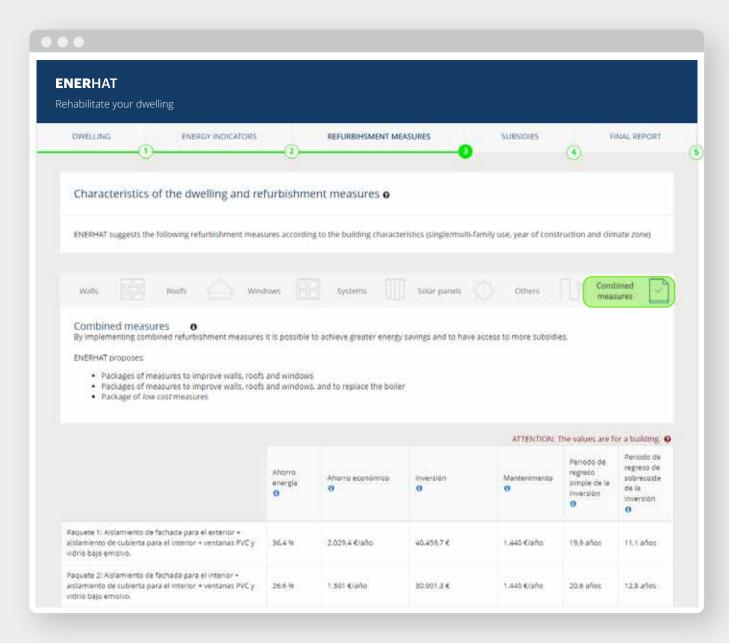
Enerhat says:

If the wall is insulated on the outside, more energy is saved, but the cost is higher

User says:

I do not know if we can invest a lot in the reform







If the wall is insulated on the outside, more energy is saved, but the cost is higher

User says:

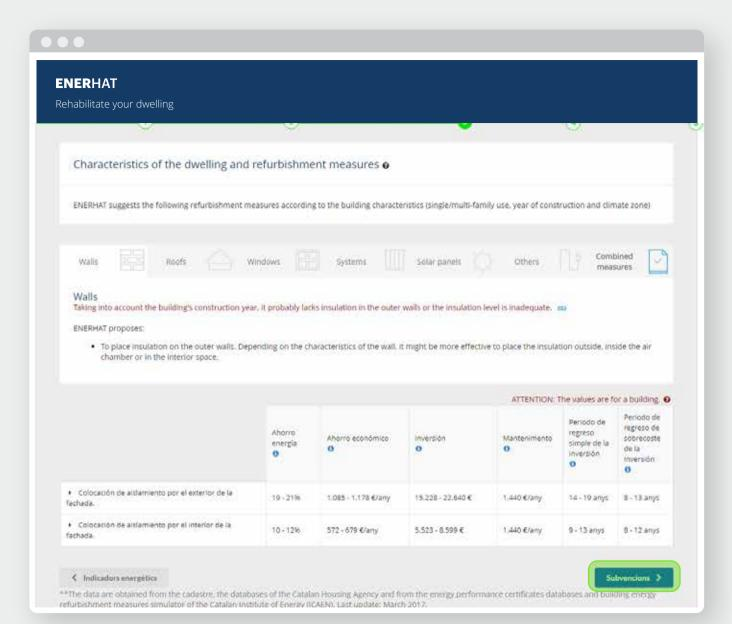
I do not know if we can invest a lot in the reform





Enerhat says:

Several rehabilitation measures can be combined to reduce the cost. In addition, more public subsidies can be obtained for rehabilitation if you combine several measures





User says:

I do not know if we can invest a lot in the reform





Enerhat says:

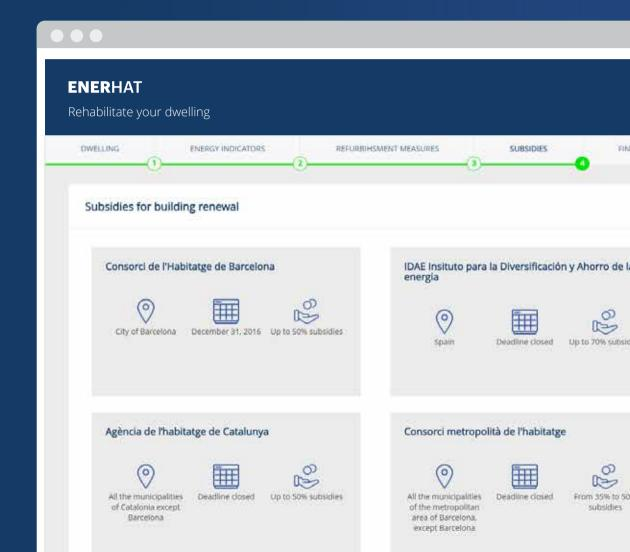
Several rehabilitation measures can be combined to reduce the cost. In addition, more public subsidies can be obtained for rehabilitation if you combine several measures

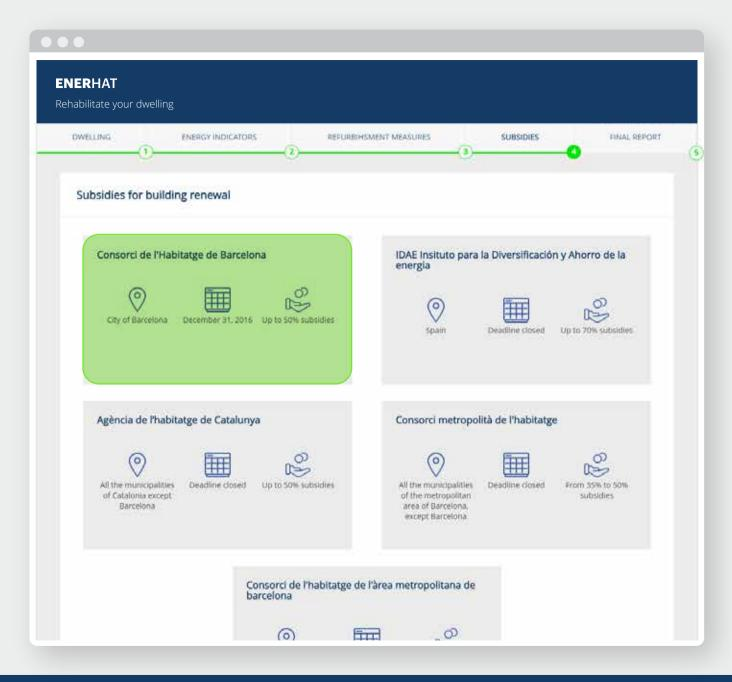
Enerhat says:

We are going to look at the subsidies offered by public bodies

ENERHAT

Step 4: Subsidies for reform

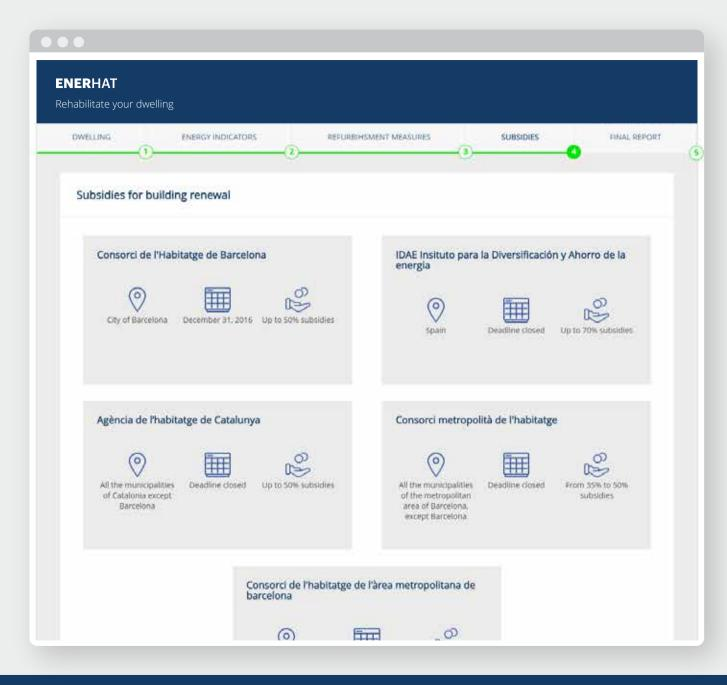






These are some of the subsidies offered by public bodies. Let us see if the Consorci de l'Habitatge de Barcelona has an open call





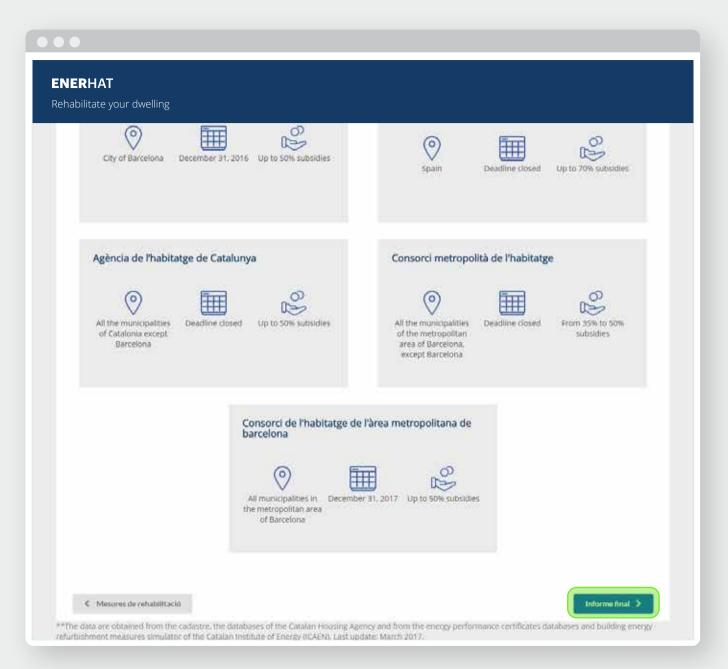


These are some of the subsidies offered by public bodies. Let us see if the Consorci de l'Habitatge de Barcelona has an open call

User says:

ENERHAT has provided me with valuable information that I would like to keep, how could I do it?







These are some of the subsidies offered by public bodies. Let us see if the Consorci de l'Habitatge de Barcelona has an open call

User says:





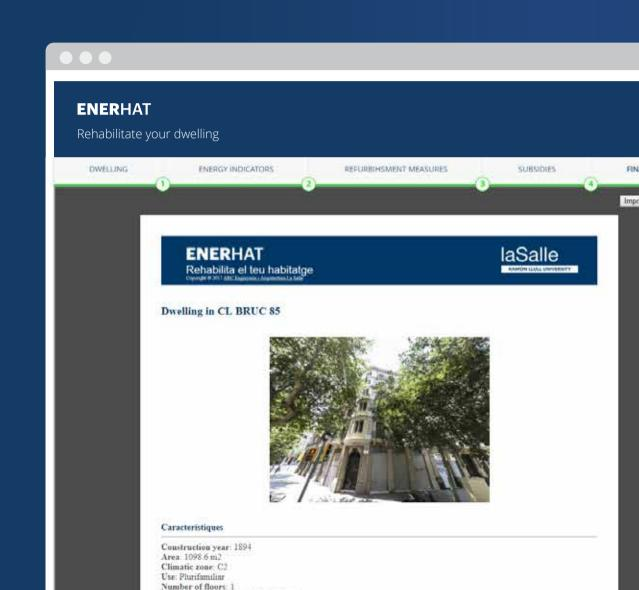


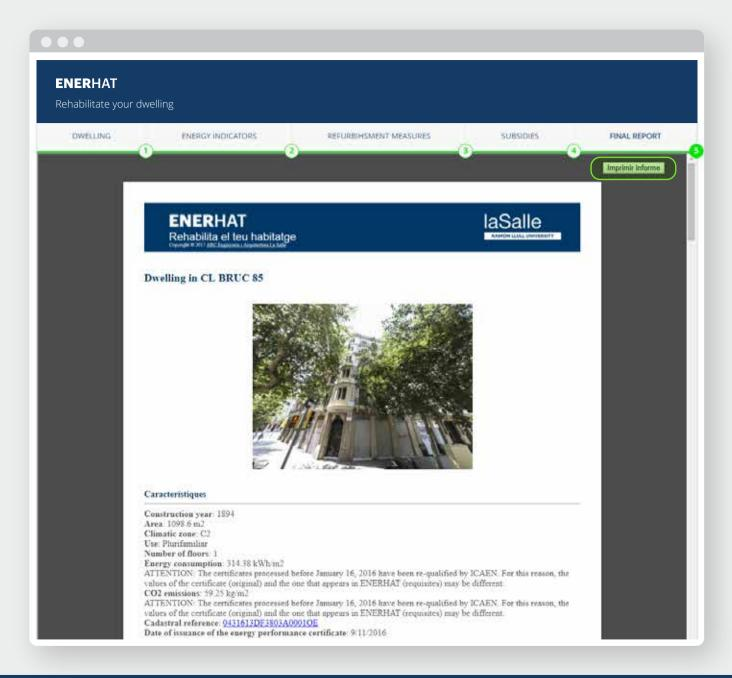
Enerhat says:

It is very easy. ENERHAT generates a report with the information facilitated in each step

ENERHAT

Step 5: Final report







This is the report to print or to save





I hope we have cleared up any issues you may have had. For more information, please write to arc@salle.url.edu





I hope we have cleared up any issues you may have had. For more information, please write to arc@salle.url.edu

User says:

Thanks, and see you soon

